Graph Signal Sampling Under Stochastic Priors

Junya Hara^(D), *Graduate Student Member, IEEE*, Yuichi Tanaka^(D), *Senior Member, IEEE*, and Yonina C. Eldar^(D), *Fellow, IEEE*

Abstract—We propose a generalized sampling framework for stochastic graph signals. Stochastic graph signals are characterized by graph wide sense stationarity (GWSS) which is an extension of wide sense stationarity (WSS) for standard time-domain signals. In this paper, graph signals are assumed to satisfy the GWSS conditions and we study their sampling as well as recovery procedures. In generalized sampling, a correction filter is inserted between the sampling and reconstruction operators to compensate for non-ideal measurements. We propose a design method for the correction filters to reduce the mean-squared error (MSE) between the original and reconstructed graph signals. We derive the correction filters for two cases: The reconstruction filter is arbitrarily chosen or predefined. The proposed framework allows for arbitrary sampling methods, i.e., sampling in the vertex or graph frequency domain. We show that the graph spectral response of the resulting correction filter parallels that for generalized sampling for WSS signals if sampling is performed in the graph frequency domain. The effectiveness of our approach is validated via experiments by comparing its MSE with existing approaches.

Index Terms—Generalized sampling theory, stochastic priors, graph wide sense stationarity, graph Wiener filter.

I. INTRODUCTION

G RAPH signal processing (GSP) is a developing field in signal processing [2], [3]. Applications of GSP are extensive, including learning of graphs [4], [5], [6], [7], [8], restoration of graph signals [9], [10], [11], [12], image/point cloud processing [13], [14], and graph neural networks [15]. Recent interest in GSP is to extend classical signal processing theory to the graph setting [16], [17], [18], [19], [20]. One of the main differences between standard signal processing and GSP is that GSP systems are not shift-invariant (SI) in general. This leads to the challenge that GSP systems may have different definitions in the vertex and spectral (graph frequency) domains: They do

Manuscript received 27 May 2022; revised 21 November 2022 and 10 February 2023; accepted 30 March 2023. Date of publication 18 April 2023; date of current version 2 May 2023. The associate editor coordinating the review of this manuscript and approving it for publication was Prof. Yue M. Lu. The work of Junya Hara and Yuichi Tanaka was supported in part by JST PRESTO under Grant JPMJPR1935 and in part by JSPS KAKENHI under Grants 20H02145, 23H01415, and 22J22176. The work of Yonina C. Eldar was supported in part by the European Research Council (ERC) through the European Union's Horizon 2020 Research and Innovation Program under Grant 101000967 and in part by the Israel Science Foundation under Grant 536/22. (*Corresponding author: Junya Hara.*)

Junya Hara and Yuichi Tanaka are with the Graduate School of Engineering, Osaka University, Suita, Osaka 565-0861, Japan (e-mail: jhara@msp-lab.org; ytanaka@comm.eng.osaka-u.ac.jp).

Yonina C. Eldar is with the Faculty of Mathematics and Computer Science, The Weizmann Institute of Science, Rehovot 7610001, Israel (e-mail: yonina. eldar@weizmann.ac.il).

Digital Object Identifier 10.1109/TSP.2023.3267990

not coincide in general. Such examples include sampling [21], [22], [23], [24], [25], [26], [27], [28], [29], translation [30], [31], [32], [33], [34], and filtering [35].

In this paper, we focus on graph signal sampling. Sampling theory for graph signals has been widely studied [21], [22], [23], [24], [25], [26], [27], [28], [36], [37]. There are many promising applications of graph signal sampling, such as sensor placement [27], filter bank designs [38], [39], [40], [41], traffic monitoring [42], and semi-supervised learning [43], [44]. Most works focus on building parallels of the Shannon-Nyquist theorem [45], [46] and its generalizations [47], [48] to the graph setting. Therefore, sampling of bandlimited graph signals has been widely studied [22], [23], [26], [28]. Other graph signal subspaces are also useful for practical applications: For example, piecewise smooth graph signals and periodic graph spectrum signals have been considered [49], [50], [51], [52].

Since sampling of deterministic signals has been well studied in the literature of sampling in Hilbert space [47], [48], [53], [54], we can immediately derive its GSP counterpart. In contrast, sampling of *random graph signals* has not been considered so far because existing (generalized) sampling methods for graph signals have mainly focused on deterministic signal models [17], [21], [22], [23], [24], [25], [26], [27], [28], [55].

In this paper, we consider a graph signal sampling framework for random graph signals. Random graph signals are modeled by graph wide sense stationarity (GWSS), which is a counterpart of wide sense stationarity (WSS) of standard signals. WSS is characterized by the statistical moments, i.e., mean and covariance, that are invariant to shift. Graph signals do not lie in SI spaces in general. Hence, existing definitions of GWSS are based on the spectral characteristics of signals [32], [56], [57], which are extensions of the power spectral density (PSD) of the standard WSS. However, existing definitions of GWSS require additional assumptions that are not necessary for WSS. Therefore, we first define GWSS as a natural extension of WSS based on signal modulation. Subsequently, we develop a generalized sampling framework to best recover GWSS signals. Our framework parallels generalized sampling of SI signals [58]. It consists of sampling, correction, and reconstruction transforms. The correction transform is inserted between the sampling and reconstruction transforms to compensate for non-ideal measurements. We derive the correction transform that minimizes the mean-squared error (MSE). Our framework can be applied to any sampling method that is linear. In other words, both vertex and graph frequency domain sampling methods [22], [23], [26], [27], [28], [29] are applicable without changing the framework.

This work is licensed under a Creative Commons Attribution 4.0 License. For more information, see https://creativecommons.org/licenses/by/4.0/

TABLE I Comparison of Generalized Graph Signal Sampling

Signal priors	SI spaces	Graph subspaces
Subspace	[47]	[17], [55]
Smootheness	[47]	[17], [55]
Stochatic	[58]	This work

Existing works of (generalized) sampling theory on graphs [17], [55] have been studied only for deterministic signal models. In contrast, our generalized sampling is designed for random graph signals as described in Table I. Interestingly, our solution parallels that in the SI setting [58] when sampling is performed in the graph frequency domain. Moreover, we show that existing signal recovery methods under different priors [17] are special cases of our framework. Experiments for synthetic signals validate that our proposed recovery is effective for stochastic graph signals with sampling in both vertex and spectral domains.

The remainder of this paper is organized as follows. Section II reviews generalized sampling for time-domain signals. For WSS signals, we introduce the standard Wiener filter. In Section III, a generalized sampling framework for stochastic graph signals is introduced. In Section IV, we define GWSS as an extension of WSS for time domain signals. Section V derives graph Wiener filters for recovery of a GWSS process based on minimization of the MSE between the original and reconstructed graph signals. In the special case of graph frequency domain sampling, the graph frequency response parallels that of sampling in SI spaces. In Section VI, we discuss the relationship among the proposed Wiener filter and existing generalized graph signal sampling. Signal recovery experiments for synthetic and real-world signals are demonstrated in Section VII. Section VIII concludes the paper.

Notation: We consider a weighted undirected graph $\mathcal{G} = (\mathcal{V}, \mathcal{E})$, where \mathcal{V} and \mathcal{E} represent the sets of vertices and edges, respectively. The number of vertices is $N = |\mathcal{V}|$ unless otherwise specified. The adjacency matrix of \mathcal{G} is denoted by \mathbf{A} where its (m, n)-element $a_{mn} \geq 0$ is the edge weight between the *m*th and *n*th vertices; $a_{mn} = 0$ for unconnected vertices. The degree matrix \mathbf{D} is defined as $\mathbf{D} = \text{diag}(d_0, d_1, \dots, d_{N-1})$, where $d_m = \sum_n a_{mn}$ is the *m*th diagonal element. We use a graph Laplacian $\mathbf{L} := \mathbf{D} - \mathbf{A}$ as a graph variation operator. A graph signal $\mathbf{x} \in \mathbb{C}^N$ is a mapping from the vertex set to the set of complex numbers, i.e., $\mathbf{x} : \mathcal{V} \to \mathbb{C}$.

The graph Fourier transform (GFT) of x is defined as

$$\hat{x}(\lambda_i) = \langle \boldsymbol{u}_i, \boldsymbol{x} \rangle = \sum_{n=0}^{N-1} u_i[n] x[n], \qquad (1)$$

where u_i is the *i*th column of a unitary matrix **U** and it is obtained by the eigenvalue decomposition of the graph Laplacian $\mathbf{L} = \mathbf{U}\mathbf{\Lambda}\mathbf{U}^*$ with the eigenvalue matrix $\mathbf{\Lambda} = \text{diag}(\lambda_0, \lambda_1, \dots, \lambda_{N-1})$. We refer to λ_i as a graph frequency. We let $[\cdot]_{n,k}$ and $(\cdot)_n$ denote the (n, k)-element in the matrix and *n*-th element in the vector, respectively, $(*), \langle \cdot, \cdot \rangle$ and $\text{tr}(\cdot)$ denote the convolution, the inner product between two vectors and trace of a matrix, respectively, and (\circ) represents the Hadamard (elementwise) product.

For time-domain signals, x(t) and x[n] denote a continuoustime signal and discrete-time signal, respectively. The continuous-time Fourier transform (CTFT) of a signal $x(t) \in L_2$ is denoted by $X(\omega)$ and the discrete-time Fourier transform (DTFT) of a sequence $x[n] \in \ell_2$ is denoted by $X(e^{j\omega})$.

II. GENERALIZED SAMPLING IN SI SPACES

Generalized sampling for stochastic standard signals is reviewed in this section [58]. Detailed derivations and discussions can be found in [47], [58]. The Wiener filter introduced in this section parallels that in our graph signal sampling framework.

A. Sampling and Recovery Framework for Time-Domain Signals

We first review standard generalized sampling for timedomain signals [47]. The framework is depicted in Fig. 1.

Let x(t) be a continuous-time signal and $\eta[n]$ be stationary noise. We consider samples c[n] at t = nT of a filtered signal of x(t), c(t) = x(t) * s(-t), where s(-t) denotes a sampling filter. The DTFT of the samples, $C(e^{j\omega})$, can be written as

$$C\left(e^{j\omega}\right) = \frac{1}{T} \sum_{k \in \mathbb{Z}} S^*\left(\frac{\omega - 2\pi k}{T}\right) X\left(\frac{\omega - 2\pi k}{T}\right), \quad (2)$$

where $S(\omega)$ is the CTFT of $s(t) \in L_2$. The measured samples are corrupted by noise and are given by

$$y[n] = \langle s(t - nT), x(t) \rangle + \eta[n].$$
(3)

The reconstructed signal is constrained to lie in a SI space W, spanned by the shifts of a reconstruction kernel $w(t) \in L_2$, i.e.,

$$\tilde{x}(t) = \sum_{n \in \mathbb{Z}} d[n]w(t - nT), \tag{4}$$

where $d[n] \in \ell_2$ are unknown expansion coefficients, which yield the best possible recovery $\tilde{x}(t)$. To obtain an appropriate d[n], we apply a digital correction filter h[n] to y[n], i.e., d[n] = (h * y)[n]. The CTFT of $\tilde{x}(t)$ can be expressed as

$$\widetilde{X}(\omega) = D\left(e^{j\omega T}\right) W(\omega),\tag{5}$$

where $D(e^{j\omega})$ is the DTFT of d[n] and $W(\omega)$ is the CTFT of w(t).

In practice, sampling and reconstruction filters, i.e., s(t) and w(t), may be predefined prior to sampling based on technical requirements. For generalized sampling, instead, we assume that we can design the correction filter h[n] freely. The best correction filter h[n] is designed such that the input signal x(t) and the reconstructed signal $\tilde{x}(t)$ are close enough in some metric. This is a widely-accepted sampling framework for time-domain signals and we follow it here for the graph setting [58], [59].

B. Wiener Filter

Next, suppose that x(t) is a zero-mean WSS process with known power spectral density (PSD) $\Gamma_x(\omega)$ and $\eta[n]$ is a

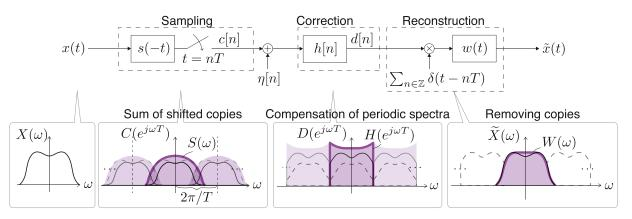


Fig. 1. Generalized sampling framework in SI spaces and its counterpart in the Fourier domain. Dashed-lined and solid-lined areas in the bottom represent input and filtered spectra, respectively. Colored areas represent spectral responses of each filter.

zero-mean WSS noise process with known PSD $\Gamma_{\eta}(e^{j\omega})$, independent of x(t). Detailed definitions of WSS are given in Appendix A.

The optimal correction filter proposed in [58] is obtained by solving the following problem:

$$\min_{h[n]} \mathbb{E}\left\{ \left| \tilde{x}(t) - P_{\mathcal{W}} x(t) \right|^2 \right\},\tag{6}$$

where P_W is an orthogonal projection onto the reconstruction subspace W. Since the recovered signal $\tilde{x}(t)$ is constrained by (4) to lie in W, we want it to best approximate the orthogonal projection of x(t) onto that same space W [58]. The frequency response of the solution of (6) is given by [58]:

$$H_{\text{PRE}}\left(e^{j\omega}\right) = \frac{\sum_{k\in\mathbb{Z}}\Gamma_{x}\left(\frac{\omega}{T} + \frac{2\pi k}{T}\right)S\left(\frac{\omega}{T} + \frac{2\pi k}{T}\right)W^{*}\left(\frac{\omega}{T} + \frac{2\pi k}{T}\right)}{R_{W}\left(e^{j\omega}\right)\left(\sum_{k\in\mathbb{Z}}\Gamma_{x}\left(\frac{\omega}{T} + \frac{2\pi k}{T}\right)\left|S\left(\frac{\omega}{T} + \frac{2\pi k}{T}\right)\right|^{2} + \Gamma_{\eta}\left(e^{j\omega}\right)\right)},$$
(7)

where $R_W(e^{j\omega}) = \sum_{k \in \mathbb{Z}} \left| W\left(\frac{\omega}{T} + \frac{2\pi k}{T}\right) \right|^2$.

When the reconstruction filter is unconstrained, we can optimize the correction filter jointly with the reconstruction filter. The optimal filter in the unconstrained setting is a special case of (7), where w(t) is optimally chosen. In order to obtain the unconstrained solution, we thus solve (6) with respect to w(t)by substituting (7) for (6) [47]. The resulting optimal correction filter in the unconstrained case is given by

$$H_{\text{UNC}}\left(e^{j\omega}\right) = \frac{1}{\sum_{k \in \mathbb{Z}} \Gamma_x\left(\frac{\omega}{T} + \frac{2\pi k}{T}\right) \left|S\left(\frac{\omega}{T} + \frac{2\pi k}{T}\right)\right|^2 + \Gamma_\eta\left(e^{j\omega}\right)},\tag{8}$$

with the reconstruction filter $W(\omega) = \Gamma_x(\omega)S(\omega)$.

In Section III, we introduce a sampling framework for GWSS as a counterpart to what we described in this section.

III. SAMPLING OF GRAPH SIGNALS

We next introduce the sampling and recovery framework used throughout the paper. Then, two representative sampling methods for graph signals are reviewed.

A. Sampling and Recovery Framework for Graph Signals

We begin by reviewing generalized graph signal sampling [1], [17], illustrated in Fig. 2. The main differences among various methods stem from the sampling domain and signal generation model.

Let $c \in \mathbb{C}^{K} (K \leq N)$ be the sampled graph signal. When S^{*} is the sampling transformation, $c = S^{*}x$, we would like to recover x from the noisy samples $y = c + \eta$ using a reconstruction transformation $W \in \mathbb{C}^{N \times K}$. The recovered signal is then

$$\tilde{x} = WHy = WH(c + \eta) = WH(S^*x + \eta),$$
 (9)

where $\mathbf{H} \in \mathbb{C}^{K \times K}$ is some transformation that compensates for non-ideal measurements. It is an analog of the generalized sampling framework introduced in Section II-A: We use three filters **S**, **H**, and **W**. In the following, we seek the best **H** so that \tilde{x} is close to x in some sense under appropriate signal assumptions [58], [59].

B. Sampling Methods

Here, we introduce representative graph signal sampling operators in the vertex and graph frequency domains.

1) Sampling in Vertex Domain: Vertex domain sampling is expressed as the selection of samples on a vertex subset. Therefore, it corresponds to nonuniform sampling in the time domain.

Sampling in the vertex domain is defined as follows:

Definition 1 (Sampling in the vertex domain): Let $\mathbf{x} \in \mathbb{C}^N$ be the original graph signal and $\mathbf{G} \in \mathbb{C}^{N \times N}$ be an arbitrary graph filter. In addition, let $\mathbf{I}_{\mathcal{M}} \in \{0, 1\}^{K \times N}$ be a submatrix of the identity matrix \mathbf{I}_N extracting $K = |\mathcal{M}|$ rows corresponding to the sampling set $\mathcal{M} \subset \mathcal{V}$. The sampled graph signal $\mathbf{c} \in \mathbb{C}^K$ is given as follows:

$$\boldsymbol{c} = \mathbf{I}_{\mathcal{M}} \mathbf{G} \boldsymbol{x}. \tag{10}$$

The sampling matrix is then expressed as $S^* = I_M G$. In contrast to time domain signals, I_M may depend on the graph since local connectivity of the graph is often irregular. This implies that there may exist a "best" vertex set for graph signal sampling described in [21].

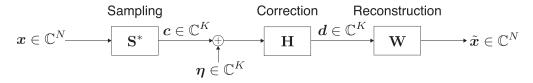


Fig. 2. Generalized sampling framework for graph signals.

2) Sampling in the GFT Domain: When sampling SI signals, the spectrum folding phenomenon occurs [47]. Graph frequency domain sampling utilizes the behavior in the graph spectrum.

Formally, graph frequency domain sampling, which is a counterpart of (2), is defined as follows:

Definition 2 (Sampling in the graph frequency domain [29]): Let $\hat{x} \in \mathbb{C}^N$ be the original signal in the graph frequency domain, i.e., $\hat{x} = \mathbf{U}^* x$, and let $S(\lambda_i)$ be an arbitrary sampling filter defined in the graph frequency domain. For any sampling ratio $M \in \mathbb{Z}$,¹ the sampled graph signal in the graph frequency domain is given by $\hat{c} \in \mathbb{C}^K$, where K = N/M, and

$$\hat{c}(\lambda_i) = \sum_{l=0}^{M-1} S(\lambda_{i+Kl}) \hat{x}(\lambda_{i+Kl}).$$
(11)

In matrix form, the sampled graph signal is represented as $\hat{c} = \mathbf{D}_{\text{samp}} S(\mathbf{\Lambda}) \hat{x}$, where $\mathbf{D}_{\text{samp}} = [\mathbf{I}_K \mathbf{I}_K \cdots] \in \mathbb{C}^{K \times N}$. Then, we define the sampling matrix \mathbf{S}^* as [17]

$$\mathbf{S}^* = \mathbf{U}_{\text{reduced}} \mathbf{D}_{\text{samp}} S(\mathbf{\Lambda}) \mathbf{U}^*, \qquad (12)$$

where $\mathbf{U}_{\text{reduced}} \in \mathbb{C}^{K \times K}$ is an arbitrary unitary matrix, which may correspond to the GFT for a reduced-size graph. Theoretically, we can use any unitary matrix for $\mathbf{U}_{\text{reduced}}$. One choice which has been studied in multiscale transforms for graph signals is graph reduction [60].

Here, we define reconstruction in the graph frequency domain, which is the counterpart of (5), as follows:

$$[\mathbf{U}^* \tilde{\boldsymbol{x}}](\lambda_i) = d(\lambda_{i \mod K}) W(\lambda_i), \tag{13}$$

where $\hat{d} \in \mathbb{C}^{K}$ is a vector composed of expansion coefficients and $W(\lambda_{i})$ is the reconstruction filter kernel defined in the graph frequency domain. Correspondingly, the reconstruction matrix is represented as

$$\mathbf{W} = \mathbf{U}W(\mathbf{\Lambda})\mathbf{D}_{samp}^*\mathbf{U}_{reduced}^*.$$
 (14)

The reconstruction in (13) is performed by replicating the original spectrum in the same manner as standard signal processing [29].

In the following, we propose a definition of GWSS based on the classical WSS, in which the covariance is invariant to modulation.

IV. GRAPH WIDE SENSE STATIONARITY

In this section, we consider the stationarity of random graph signals. We begin by defining GWSS as the invariance of statistical moments with modulation which extends the classical

 ^{1}M is assumed to be a divisor of N for simplicity.

WSS definition. We then derive the properties of our GWSS. For clarity, the classical definition of WSS is detailed in Appendix A.

A. Definition of GWSS

Several definitions of GWSS have been proposed [32], [56], [61]. A definition of GWSS based on the WSS by shift (see Collorary 1 in Appendix A) is shown in Appendix B-A.

In this paper, we define GWSS based on the WSS by modulation (see Collorary 2 in Appendix A) as follows:

Definition 3 (Graph Wide Sense Stationary by Modulation (GWSS_M)): Let x be a graph signal on a graph² \mathcal{G} . Then, x is a graph wide sense stationary process if and only if the following two conditions are satisfied for all m:

1)
$$\mathbb{E}[(\boldsymbol{x} \star \boldsymbol{\delta}_n)_m] = \mu_x = \text{const},$$
 (15)

2)
$$\mathbb{E}[(\boldsymbol{x} \star \boldsymbol{\delta}_n - \mu_x \mathbf{1})_m (\boldsymbol{x} \star \boldsymbol{\delta}_k - \mu_x \mathbf{1})_m^*] = [\boldsymbol{\Gamma}_x]_{n,k}.$$
 (16)

The operator $\cdot \star \delta_k$ is defined as follows:

$$\boldsymbol{x} \star \boldsymbol{\delta}_k := \mathbf{M} \mathrm{diag}(u_0[k], u_1[k], \ldots) \mathbf{U}^* \boldsymbol{x}, \tag{17}$$

where $\mathbf{M} = [e^{j2\pi \cdot 0/N} \mathbf{1}, e^{j2\pi \cdot 1/N} \mathbf{1}, ...].$

Note that $\cdot \star \delta_k$ corresponds to the standard sinusoidal modulation, since $(\boldsymbol{x} \star \delta_k)_n = (\mathbf{U} \exp(j\boldsymbol{\Omega})\mathbf{U}^*\boldsymbol{x})_k$ where $\boldsymbol{\Omega} = \text{diag}(0, 2\pi/N, \dots, 2\pi(N-1)/N)$. Therefore, we refer to $\cdot \star \delta_k$ as a modulation operator on a graph.

B. Properties of GWSS

Next, we study the properties of Definition 3 for GWSS used in our generalized sampling, as a counterpart of Corollary 2 in Appendix A.

In Definition 3, the condition in (15) is identical to

$$\mathbb{E}[\boldsymbol{x} \star \boldsymbol{\delta}_n] = \mathbf{M} \operatorname{diag}(u_0[n], u_1[n], \ldots) \mathbf{U}^* \mathbb{E}[\boldsymbol{x}].$$
(18)

Since \mathbf{M} diag $(1, 0, ..., 0) = [\mathbf{1} \mathbf{0} \cdots \mathbf{0}]$, equality holds if and only if $\mathbb{E}[\mathbf{x}] = \mu_x \mathbf{u}_0 = \mu_x \mathbf{1}$. Therefore, $\cdot \star \delta_n$ does not change the mean of graph signals. The condition in (16) implies that the covariance Γ_x has to be diagonalizable by U. We show this fact in the following lemma.

Lemma 1: Let x and Γ_x be a stochastic signal on \mathcal{G} and its covariance matrix, respectively, by Definition 3. Then, Γ_x is diagonalizable by U.

Proof: The LHS of (16) is expressed as

$$\mathbb{E}[(\boldsymbol{x} \star \boldsymbol{\delta}_n - \mu_x \mathbf{1})_m (\boldsymbol{x} \star \boldsymbol{\delta}_k - \mu_x \mathbf{1})_m^*]$$

= [Mdiag(u_0[n], u_1[n], ...) $\widehat{\boldsymbol{\Gamma}}_x$ diag(u_0^*[k], u_1^*[k], ...) \mathbf{M}^*]_{m,m}

²We suppose that \mathcal{G} is connected for simplicity. Nevertheless, we can extend our definition of GWSS to the non-connected case.

$$= \boldsymbol{\delta}_{m}^{*} \mathbf{M} \operatorname{diag}(\mathbf{U}^{*} \boldsymbol{\delta}_{n}) \widehat{\mathbf{\Gamma}}_{x} \operatorname{diag}(\mathbf{U}^{*} \boldsymbol{\delta}_{k}) \mathbf{M}^{*} \boldsymbol{\delta}_{m}$$

$$= \boldsymbol{\delta}_{n}^{*} \mathbf{U} \operatorname{diag}(\mathbf{M}^{*} \boldsymbol{\delta}_{m}) \widehat{\mathbf{\Gamma}}_{x} \operatorname{diag}(\mathbf{M}^{*} \boldsymbol{\delta}_{m}) \mathbf{U}^{*} \boldsymbol{\delta}_{k}$$

$$= \left[\mathbf{U} \left(\widehat{\mathbf{\Gamma}}_{x} \circ \mathbf{M}^{*} \boldsymbol{\delta}_{m} \boldsymbol{\delta}_{m}^{*} \mathbf{M} \right) \mathbf{U}^{*} \right]_{n,k}$$

$$= \left[\mathbf{U} (\widehat{\mathbf{\Gamma}}_{x} \circ \Xi) \mathbf{U}^{*} \right]_{n,k}, \qquad (19)$$

where $\widehat{\Gamma}_x = \mathbb{E}[\mathbf{U}^*(\boldsymbol{x} - \mu_x \mathbf{1})(\boldsymbol{x} - \mu_x \mathbf{1})^*\mathbf{U}]$ and $[\boldsymbol{\Xi}]_{i,l} =$ $[\mathbf{M}^* \boldsymbol{\delta}_m \boldsymbol{\delta}_m^* \mathbf{M}]_{i,l} = \exp(-j2\pi(i-l)/N).$ Since $[\boldsymbol{\Xi}]_{i,l} = 1$ for i = l and $[\Xi]_{i,l} \neq 1$ otherwise, the condition satisfying (19), i.e., $\widehat{\Gamma}_x = \widehat{\Gamma}_x \circ \Xi$, holds if and only if $\widehat{\Gamma}_x$ is diagonal. Therefore, Γ_x is diagonalizable by U, which completes the proof.

One of the important properties of Definition 3 is that Γ_x is diagonalizable by U, as stated in Lemma 1. We refer to $\Gamma_x(\Lambda) := \mathbf{U}^* \Gamma_x \mathbf{U}$ as the graph PSD. This property is preferred in GSP since it parallels the Wiener-Khinchin relation in the time domain [62] and it is advantageous for exploiting spectral tools in GSP.

Recall that the autocovariance function is invariant to shift in the standard WSS [62]. Since a graph operator is often used as a shift operator in the graph setting, the invariance with shift for GWSS can be translated to

$$\Gamma_x \mathbf{L} = \mathbf{L} \Gamma_x. \tag{20}$$

This property is also used in [63], [64]. Note that Γ_x is diagonalizable by U if and only if (20) is satisfied [65]. In fact, the alternative definitions of GWSS require additional assumptions to satisfy (20). For example, [32] requires that all eigenvalues of L are distinct. However, we sometimes encounter graphs whose graph operator has an eigenvalue with multiplicity greater than one [56]. Moreover, [56], [61] require that the covariance Γ_x is expressed by a polynomial in L, while this assumption may not be true in general, including the multiple eigenvalue case. On the other hand, our GWSS definition does not require such assumptions, but it still satisfies (20). As a result, Definition 3 can be regarded as a more natural extension of the classical WSS than existing GWSSs. The relationship among the GWSS definitions is discussed in detail in Appendix B-B. Note that our generalized sampling is applicable under different definitions of GWSS with slight modifications.

We develop a Wiener filter for our generalized sampling framework. We consider two scenarios of reconstruction design: predefined and unconstrained reconstruction. We demonstrate the similarity of the resulting filters to the classical ones.

V. GRAPH WIENER FILTER: RECOVERY FOR STOCHASTIC **GRAPH SIGNALS**

We now consider the design of the correction filter. It is optimized such that the reconstructed graph signal is close to the original one in MSE. We show that the resulting Wiener filter parallels that in the SI setting when graph spectral sampling (Definition 2) is performed.

A. Graph Wiener Filter

Suppose that x is a zero-mean GWSS process with a known covariance Γ_x and η is a zero-mean GWSS noise process with a known covariance Γ_{η} , independent of each other. For simplicity, we suppose that columns of W and S satisfy the Riesz condition [47], i.e., W^*W and S^*S are invertible.

We now formulate the design the correction filter. Unlike the formulation (6) in the time domain, we can directly minimize the expectation of the normed error in the graph setting because the subspace of graph signals is finite-dimensional. We consider minimizing the MSE between the original and reconstructed graph signals by solving

$$\min_{\mathbf{H}} \mathbb{E}\left[\|\tilde{\boldsymbol{x}} - \boldsymbol{x}\|^2\right].$$
(21)

The optimal correction filter is obtained in the following Theorem.

Theorem 1: Suppose that the input signal x and noise ware zero-mean GWSS processes with covariances Γ_x and Γ_w , respectively, which are uncorrelated with each other. Then, the solution of (21) is given by

$$\mathbf{H}_{\text{PRE}} = (\mathbf{W}^* \mathbf{W})^{-1} \mathbf{W}^* \boldsymbol{\Gamma}_x \mathbf{S} (\mathbf{S}^* \boldsymbol{\Gamma}_x \mathbf{S} + \boldsymbol{\Gamma}_\eta)^{-1}.$$
 (22)

 $-\mathbb{E}[\|\tilde{a} - a\|^2]$ is given by

Proof: The MSE
$$\varepsilon_{MSE} = \mathbb{E}[\|\tilde{x} - x\|^2]$$
 is given by
 $\varepsilon_{MSE} = \mathbb{E}[\operatorname{tr} (\mathbf{WHS}^* x x^* \mathbf{SH}^* \mathbf{W}^*)]$
 $+ \mathbb{E}[\operatorname{tr} (-x x^* \mathbf{SH}^* \mathbf{W}^* - x x^* \mathbf{WHS}^* + x x^*)]$
 $+ \mathbb{E}[\operatorname{tr} (\mathbf{WH} \eta \eta^* \mathbf{H}^* \mathbf{W}^* - x \eta^* \mathbf{H}^* \mathbf{W}^*)]$
 $+ \mathbb{E}[\operatorname{tr} (-\mathbf{WH} \eta x^* + \eta \eta^*)]$
 $= \operatorname{tr} (\mathbf{WHS}^* \Gamma_x \mathbf{SH}^* \mathbf{W}^* - \Gamma_x \mathbf{SH}^* \mathbf{W}^*)$
 $+ \operatorname{tr} (-\Gamma_x \mathbf{WHS}^* + \Gamma_x)$
 $+ \operatorname{tr} (\mathbf{WH} \Gamma_\eta \mathbf{H}^* \mathbf{W}^* + \Gamma_\eta)$
 $= \operatorname{tr} (\mathbf{S}^* \Gamma_x \mathbf{SH}^* \mathbf{W}^* \mathbf{WH} - 2\mathbf{S}^* \Gamma_x \mathbf{WH} + \Gamma_x)$
 $+ \operatorname{tr} (\Gamma_\eta \mathbf{H}^* \mathbf{W}^* \mathbf{WH} + \Gamma_\eta),$ (23)

where the second equality holds since expectation and trace are interchangeable and the third equality follows by the cyclic property of trace.

The infinitesimal perturbation of ε_{MSE} with respect to H results in

$$d\varepsilon_{\rm MSE} = \operatorname{tr} \left(2\mathbf{S}^* \boldsymbol{\Gamma}_x \mathbf{S} \mathbf{H}^* \mathbf{W}^* \mathbf{W} d\mathbf{H} \right) + \operatorname{tr} \left(-2\mathbf{S}^* \boldsymbol{\Gamma}_x \mathbf{W} d\mathbf{H} + 2\boldsymbol{\Gamma}_\eta \mathbf{H}^* \mathbf{W}^* \mathbf{W} d\mathbf{H} \right). \quad (24)$$

Here, $d\varepsilon_{MSE}$ is defined by

$$d\varepsilon_{\rm MSE} = \sum_{n,m} \left[\frac{\partial \varepsilon_{\rm MSE}}{\partial \mathbf{H}} \circ d\mathbf{H} \right]_{n,m} = \operatorname{tr} \left(\left(\frac{\partial \varepsilon_{\rm MSE}}{\partial \mathbf{H}} \right)^* d\mathbf{H} \right).$$
(25)

As a result, the derivative of ε_{MSE} in (23) with respect to H results in

$$\frac{\partial \varepsilon_{\text{MSE}}}{\partial \mathbf{H}} = \mathbf{W}^* \mathbf{W} \mathbf{H} (\mathbf{S}^* \boldsymbol{\Gamma}_x \mathbf{S} + \boldsymbol{\Gamma}_\eta) - \mathbf{W}^* \boldsymbol{\Gamma}_x \mathbf{S}.$$
(26)

Setting (26) to zero, we obtain the optimal H of (22). In Theorem 1, we consider the predefined case. Next, we move on to the unconstrained case: The reconstruction filter W can also be freely chosen along with H. The optimal solution is obtained by solving

$$\min_{\mathbf{W},\mathbf{H}} \mathbb{E}\left[\|\tilde{\boldsymbol{x}} - \boldsymbol{x}\|^2\right].$$
(27)

The optimal correction filter is given in the following Theorem.

Theorem 2: Suppose that the input signal x and noise w are zero-mean GWSS processes with covariances Γ_x and Γ_η , respectively, which are uncorrelated with each other. Then, the solution of (27) is given by

$$\mathbf{H}_{\text{UNC}} = (\mathbf{S}^* \boldsymbol{\Gamma}_x \mathbf{S} + \boldsymbol{\Gamma}_\eta)^{-1}, \quad \mathbf{W}_{\text{UNC}} = \boldsymbol{\Gamma}_x \mathbf{S}.$$
(28)

Proof: Since (22) is optimal for an arbitrary W, we plug it into (23) and have

$$\varepsilon_{\text{MSE}} = \operatorname{tr}(\mathbf{P}_{\mathcal{W}}\mathbf{Z}\mathbf{S}^{*}\boldsymbol{\Gamma}_{x}\mathbf{S}\mathbf{Z}^{*}\mathbf{P}_{\mathcal{W}} - 2\boldsymbol{\Gamma}_{x}\mathbf{S}\mathbf{Z}^{*}\mathbf{P}_{\mathcal{W}} + \boldsymbol{\Gamma}_{x}) + \operatorname{tr}(\mathbf{P}_{\mathcal{W}}\mathbf{Z}\boldsymbol{\Gamma}_{\eta}\mathbf{Z}^{*}\mathbf{P}_{\mathcal{W}} + \boldsymbol{\Gamma}_{\eta}),$$
(29)

where $\mathbf{P}_{\mathcal{W}} = \mathbf{W}(\mathbf{W}^*\mathbf{W})^{-1}\mathbf{W}^*$ and $\mathbf{Z} = \Gamma_x \mathbf{S}(\mathbf{S}^*\Gamma_x \mathbf{S} + \Gamma_{\eta})^{-1}$. In the same manner as (26), the derivative of ε_{MSE} with respect to \mathbf{W} is derived from (29) as

$$\frac{\partial \varepsilon_{\text{MSE}}}{\partial \mathbf{W}} = 2\mathbf{P}_{\mathcal{W}} \mathbf{Z} \mathbf{S}^* \mathbf{\Gamma}_x \mathbf{S} \mathbf{Z}^* \mathbf{W} (\mathbf{W}^* \mathbf{W})^{-1} - 2\mathbf{\Gamma}_x \mathbf{S} \mathbf{Z}^* \mathbf{W} (\mathbf{W}^* \mathbf{W})^{-1} + 2\mathbf{P}_{\mathcal{W}} \mathbf{Z} \mathbf{\Gamma}_\eta \mathbf{Z}^* \mathbf{W} (\mathbf{W}^* \mathbf{W})^{-1}.$$
(30)

By setting (30) to zero, we have

$$(\mathbf{P}_{\mathcal{W}}\boldsymbol{\Gamma}_{x}\mathbf{S}-\boldsymbol{\Gamma}_{x}\mathbf{S})\mathbf{Z}^{*}\mathbf{W}(\mathbf{W}^{*}\mathbf{W})^{-1}=\mathbf{0}.$$
 (31)

Therefore, \mathbf{P}_{W} is necessary to be the identity mapping over $\mathcal{R}(\mathbf{\Gamma}_{x}\mathbf{S})$, leading to $\mathcal{W} = \mathcal{R}(\mathbf{\Gamma}_{x}\mathbf{S})$ where $\mathcal{R}(\cdot)$ is the range space of a matrix. Graph signal recovery with (22) can be expressed as

$$\mathbf{W}\mathbf{H} = \mathbf{P}_{\mathcal{W}}\Gamma_{x}\mathbf{S}(\mathbf{S}^{*}\Gamma_{x}\mathbf{S} + \Gamma_{\eta})^{-1}.$$
 (32)

Since $\mathcal{W} = \mathcal{R}(\Gamma_x \mathbf{S})$, we can choose $\mathbf{W} = \Gamma_x \mathbf{S}$ and obtain $\mathbf{H} = (\mathbf{S}^* \Gamma_x \mathbf{S} + \Gamma_\eta)^{-1}$. This completes the proof.

We note that graph signal restoration based on Bayesian estimation in [28, Proposition 1] coincides with the proposed recovery transformation in Theorem 2. This implies that the proposed recovery transformation in the unconstrained case can also be viewed as a Bayesian estimation. The recovery transformation in Theorem 1 covers both of the unconstrained and predefined cases: This situation is not studied in [28]. Additionally, the Wiener filter presented in [63, Theorem 5] appears similar to the one presented in Theorem 2, however, it requires the bandlimited assumption. In contrast, our Wiener filter can be applied to full-band graph signals.

So far, we considered a general solution for stochastic recovery. By choosing graph frequency domain sampling, we can show that the resulting recovery parallels that in SI space, studied in [47], [58].

B. Special Cases for GFT Domain Sampling

Suppose that the graph signal and noise conform to zeromean GWSS processes with PSD $\widehat{\Gamma}_x(\lambda)$ and $\widehat{\Gamma}_\eta(\lambda)$, respectively. We assume that S^{*} and W are defined in the graph frequency domain by (12) and (14), respectively. In this setting, (22) is diagonalizable by U_{reduced}, i.e., it has a graph frequency response

$$H_{\text{PRE}}(\lambda_i) = \frac{\sum_l \Gamma_x(\lambda_{i+Kl}) W^*(\lambda_{i+Kl}) S(\lambda_{i+Kl})}{R_W(\lambda_i) \left(\sum_l \widehat{\Gamma}_x(\lambda_{i+Kl}) |S(\lambda_{i+Kl})|^2 + \widehat{\Gamma}_\eta(\lambda_i) \right)},$$
(33)

where

$$R_W(\lambda_i) := \sum_{l=0}^{M-1} W^*(\lambda_{i+Kl}) W(\lambda_{i+Kl}).$$
(34)

Similarly, the graph spectral responses of (28) are given by

$$H_{\text{UNC}}(\lambda_i) = \frac{1}{\sum_l \Gamma_x(\lambda_{i+Kl}) |S(\lambda_{i+Kl})|^2 + \Gamma_\eta(\lambda_i)}, \quad (35)$$

with reconstruction filter $W(\lambda_i) = \Gamma_x(\lambda_i)S(\lambda_i)$. The correction filters (33) and (35) inherit frequency responses of the Wiener filter in standard sampling (7) and (8), respectively.

In the following, we discuss the relationship among the proposed graph Wiener filter and existing generalized graph signal sampling.

VI. RELATIONSHIP TO OTHER PRIORS

In this section, we consider the relationship between the proposed graph Wiener filter and graph signal recovery under subspace and smoothness priors [17]. For simplicity, we only consider the predefined case. The unconstrained case can be derived in a similar fashion.

A. Subspace Prior

Under the subspace prior, we assume the following graph signal model [17].

$$\boldsymbol{x} = \mathbf{A}\boldsymbol{d},\tag{36}$$

where $\mathbf{A} \in \mathbb{C}^{N \times K}$ is a known generator and $\boldsymbol{d} \in \mathbb{C}^{K}$ is expansion coefficients. Suppose that \boldsymbol{d} is a random vector and $\boldsymbol{\Sigma}_{d} = \mathbb{E}[\boldsymbol{d}\boldsymbol{d}^{*}]$ is the covariance of \boldsymbol{d} . The covariance of \boldsymbol{x} is then written as

$$\Sigma_x = \mathbb{E}[\mathbf{A}dd^*\mathbf{A}^*] = \mathbf{A}\mathbb{E}[dd^*]\mathbf{A}^* = \mathbf{A}\Sigma_d\mathbf{A}^*.$$
 (37)

By substituting (37) to (22), we have the following correction filter:

$$\mathbf{H}_{\mathrm{MX,SUB}} = (\mathbf{W}^* \mathbf{W})^{-1} \mathbf{W}^* \mathbf{A} \boldsymbol{\Sigma}_d \mathbf{A}^* \mathbf{S} (\mathbf{S}^* \mathbf{A} \boldsymbol{\Sigma}_d \mathbf{A}^* \mathbf{S} + \boldsymbol{\Gamma}_{\eta})^{-1}.$$
(38)

For a subspace prior, if S^*A is invertible and there is no noise, (38) reduces to

$$\begin{aligned} \mathbf{H}_{\mathrm{MX,SUB}} &= (\mathbf{W}^* \mathbf{W})^{-1} \mathbf{W}^* \mathbf{A} \boldsymbol{\Sigma}_d \mathbf{A}^* \mathbf{S} (\mathbf{S}^* \mathbf{A} \boldsymbol{\Sigma}_d \mathbf{A}^* \mathbf{S})^{-1} \\ &= (\mathbf{W}^* \mathbf{W})^{-1} \mathbf{W}^* \mathbf{A} \boldsymbol{\Sigma}_d \mathbf{A}^* \mathbf{S} (\mathbf{A}^* \mathbf{S})^{-1} \boldsymbol{\Sigma}_d^{-1} (\mathbf{S}^* \mathbf{A})^{-1} \\ &= (\mathbf{W}^* \mathbf{W})^{-1} \mathbf{W}^* \mathbf{A} (\mathbf{S}^* \mathbf{A})^{-1}, \end{aligned}$$
(39)

1427

TABLE II

AVERAGE MSEs (IN DECIBELS) OF THE RECONSTRUCTED SIGNALS FOR SYNTHETIC DATA ON 20 INDEPENDENT REALIZATIONS (IN DECIBELS). WE ALSO SHOW THE STANDARD DEVIATIONS ALONG WITH THE MSES. ER, BL, FB, VS AND SS DENOTE AN ERDŐS-RÉNYI GRAPH, BANDLIMITED, FULL-BAND, VERTEX DOMAIN SAMPLING AND SPECTRAL DOMAIN SAMPLING, RESPECTIVELY. UNC, PRE, LS AND MX DENOTE UNCONSTRAINED, PREDEFINED, LEAST-SQUARES AND MINIMAX CRITERIA, RESPECTIVELY

	Prior			Stocl	nastic	St	noothness [1	7]	BL	MKVV	MKVD	NLPD	GSOD	NLPI
Recon	Reconst./ Criterion		on	UNC	PRE	UNC	PRE LS	PRE MX	[29]	[66]	[67]	[23]	[68]	[69]
Sensor	Noisy	BL	VS	-8.87±1.18	$-8.86{\pm}1.19$	443±14.4	208 ± 11.5	442±14.4	-8.69 ± 1.16	136±23.9	68.9 ± 30.4	119±23.6	$18.9 {\pm} 0.10$	-6.79 ± 1.15
			SS	-8.88±1.99	-8.88±1.99	-8.13 ± 1.99	$-6.99 {\pm} 1.98$	-8.63 ± 1.99	-8.19 ± 1.99	-	-	-	-	-
	INDISY	FB	VS	-11.9±1.15	-10.7 ± 1.15	-4.73 ± 1.44	$-9.82{\pm}1.21$	-9.59 ± 1.21	-	143 ± 18.8	203 ± 22.7	162 ± 17.8	$18.9 {\pm} 0.11$	-2.10 ± 2.22
		I'D	SS	-14.1±1.99	-10.9 ± 1.99	-5.05 ± 1.99	$-10.8 {\pm} 1.99$	-10.6 ± 1.99	-	-	-	-	-	-
Sensor		BL	· ~	-8.99±1.20	012 0 11 11 12	126 ± 12.5	44.2 ± 8.94	125 ± 12.6	-8.90 ± 1.19	97.0 ± 20.4	-5.93 ± 1.02	-6.94 ± 1.22	18.7 ± 0.09	-8.91 ± 1.19
	Clean		SS	-8.99±1.99	-8.95 ± 1.99	-8.99 ±1.99	$-8.88 {\pm} 1.99$	-8.95 ± 1.99	-8.98 ± 1.99	-	-	-	-	-
	Cican	FB	VS	-13.5±1.35	-11.5 ± 1.23	-6.66 ± 1.38	-11.4 ± 1.23	-11.4 ± 1.23	-	132 ± 19.7	176 ± 27.6	152 ± 17.1	18.8 ± 0.11	-4.01 ± 2.13
			SS	-14.7±1.99	-11.2 ± 1.99	-5.51 ± 1.99	-11.1±1.99	-11.0 ± 1.99	-	-	-	-	-	-
		BL.	VS	-18.6±1.40	-16.6 ± 1.44	209±19.2	198 ± 18.5	209±19.2	-17.3 ± 1.43	-14.8 ± 1.46	30.1 ± 22.8	142 ± 12.2	18.0 ± 0.32	-16.5 ± 1.40
	Naior		SS	-24.2 ± 1.99	$-18.2 {\pm} 1.99$	-24.2 ± 1.99	-24.3±1.99	-12.6 ± 1.99	-18.2 ± 1.99	-	-	-	-	-
	Noisy	FB	VS	-18.8±1.53	-17.2 ± 1.46	-14.3 ± 1.50	-14.1 ± 1.43	-14.1 ± 1.43	-	-14.8 ± 1.46	53.1±14.1	147 ± 11.8	18.1 ± 0.31	-16.8 ± 1.42
ER		FD	SS	-25.9±2.00	$-19.5 {\pm} 2.00$	-21.3 ± 1.99	$-19.5 {\pm} 1.99$	-19.5 ± 1.99	-	-	-	-	-	-
EK		BL	VS	-26.7±1.64	-17.5 ± 1.51	62.4±15.9	66.1 ± 14.0	62.1±15.9	-17.6 ± 1.47	-14.8 ± 1.46	-4.95 ± 22.8	137±12.7	17.8 ± 0.33	-16.9 ± 1.46
	Clean		SS	-26.7±2.00	-18.7 ± 1.99	-26.7±2.00	$-13.9{\pm}2.00$	-18.7 ± 1.99	-26.5 ± 2.00	-	-	-	-	-
	Clean	FB	VS	-25.2±1.91	-18.8 ± 1.61	-19.9 ± 1.63	-18.8 ± 1.61	-18.8 ± 1.61	-	-14.8 ± 1.46	14.4 ± 20.2	141 ± 12.2	18.0 ± 0.32	-17.7 ± 1.54
		I.P.	SS	-28.2±2.01	-20.1 ± 2.00	-22.1 ± 2.00	-20.1 ± 2.00	-20.1 ± 2.00	-	-	-	-	-	-
		DI	VS	-8.25±1.16	-8.24 ± 1.16	311±18.1	204±13.8	310±18.1	-8.11 ± 1.15	-8.07 ± 1.15	-2.85 ± 17.1	132±23.5	18.9±0.09	-5.96 ± 1.14
		BL	SS	-8.31±1.99	$-8.24{\pm}1.99$	-7.57±1.99	-6.13 ± 1.98	-7.85±1.99	-7.67±1.99	-	-	-	-	-
	Noisy	FB	VS	-12.4±1.15	-10.6 ± 1.17	-5.58 ± 1.35	-10.5 ± 1.16	-10.3 ± 1.15	-	-8.12 ± 1.15	66.2±18.7	156 ± 18.4	18.9 ± 0.10	-2.34 ± 1.88
2D grid		FB	SS	-13.7±1.99	-10.7 ± 1.99	-5.75±1.99	-10.6 ± 1.99	-10.4 ± 1.99	-	-	-	-	-	-
		DI	VS	-8.51±1.18	-8.33 ± 1.18	72.0±17.3	36.0±10.4	71.2 ± 17.2	-8.32 ± 1.17	-8.23 ± 1.16	-6.38 ± 1.08	-6.41±1.62	18.7 ± 0.11	-8.32 ± 1.17
	Claan	BL	SS	-8.51±1.99	$-8.39 {\pm} 1.99$	-8.51±1.99	$-8.25 {\pm} 1.99$	-8.39 ± 1.99	-8.48 ± 1.99	-	-	-	-	-
	Clean	FB	VS	-14.0±1.29	-11.3 ± 1.24	-6.45 ± 1.37	-11.2 ± 1.24	-11.2 ± 1.24	-	-8.13 ± 1.15	61.3 ± 20.6	153 ± 18.3	18.9 ± 0.11	-3.29 ± 1.82
		ГВ	SS	-14.5±2.00	-11.0 ± 1.99	-6.06±1.99	$-10.9 {\pm} 1.99$	-10.8 ± 1.99	-	-	-	-	-	-
Bold entities represent the lowest values in each row, which means the best values.														

Bold entities represent the lowest values in each row, which means the best values.

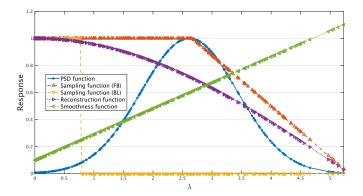


Fig. 3. Graph frequency responses of several functions used for experiments.

where we assume that Σ_d is invertible. As observed, $\mathbf{H}_{\text{MX,SUB}}$ does not depend on Σ_d . Interestingly, the solution in (39) coincides with the minimax solution for signal recovery under subspace prior [17]. As a result, we can view the minimax recovery under the subspace prior (39) as a special case of (22) with random expansion coefficients and known **A**.

B. Smoothness Prior

Next, we consider a smoothness prior [17]:

$$\|\mathbf{V}\boldsymbol{x}\|^2 \le \rho^2,\tag{40}$$

where $\mathbf{V} = \mathbf{U}V(\mathbf{\Lambda})\mathbf{U}^*$ is a smoothness measuring function, i.e., graph high-pass filter, and $\rho > 0$ is a constant. We assume that \mathbf{V} is bounded, i.e., $\mathbf{V}^*\mathbf{V}$ is invertible.

To derive the solution of (21) subject to the constraint in (40), the problem may be written as minimization of the Lagrangian

$$L(\mathbf{H},\xi) = \mathbb{E}\left[\|\tilde{\boldsymbol{x}} - \boldsymbol{x}\|^2\right] + \xi\left(\mathbb{E}\left[\|\mathbf{V}\boldsymbol{x}\|^2\right] - \rho^2\right), \quad (41)$$

where ξ is a constant. The optimal solution of (41) satisfies the following identity [70]:

$$\lambda \left(\mathbb{E} \left[\| \mathbf{V} \boldsymbol{x} \|^2 \right] - \rho^2 \right) = \xi \left(\| \mathbf{V} \boldsymbol{\Sigma}_{\boldsymbol{x}} \mathbf{V}^* \|_F^2 - \rho^2 \right) = 0.$$
 (42)

The second equality of (42) is satisfied with either $\xi = 0$ or $\|\mathbf{V}\boldsymbol{\Sigma}_x\mathbf{V}\|_F^2 = \rho^2$. Therefore, the nontrivial solution of (41) is obtained with $\|\mathbf{V}\boldsymbol{\Sigma}_x\mathbf{V}\|_F^2 = \rho^2$. Since $\|\mathbf{V}(\mathbf{V}^*\mathbf{V})^{-1}\mathbf{V}^*\|_F^2 = \|\mathbf{I}\|_F^2 = N$, $\boldsymbol{\Sigma}_x$ can be written as

$$\Sigma_x = \frac{\rho^2}{N} (\mathbf{V}^* \mathbf{V})^{-1}.$$
(43)

Since the derivative of $L(\mathbf{H}, \xi)$ with respect to \mathbf{H} coincides with (23), we immediately obtain the following solution:

$$\mathbf{H}_{\text{MX,SMO}} = (\mathbf{W}^* \mathbf{W})^{-1} \mathbf{W}^* (\mathbf{V}^* \mathbf{V})^{-1} \mathbf{S} \left(\mathbf{S}^* (\mathbf{V}^* \mathbf{V})^{-1} \mathbf{S} \right)^{-1},$$
(44)

where we also assume the noiseless case ($\Gamma_{\eta} = 0$ in (23)) as in the subspace prior. In fact, (44) coincides with the minimax solution under the smoothness prior [17]. Similar to (39), we may view minimax recovery under the smoothness prior (44) as a special case of (22).

VII. SIGNAL RECOVERY EXPERIMENTS

In this section, we validate the effectiveness of the proposed method via signal recovery experiments. We demonstrate that the approach described in Section V reduces the reconstruction

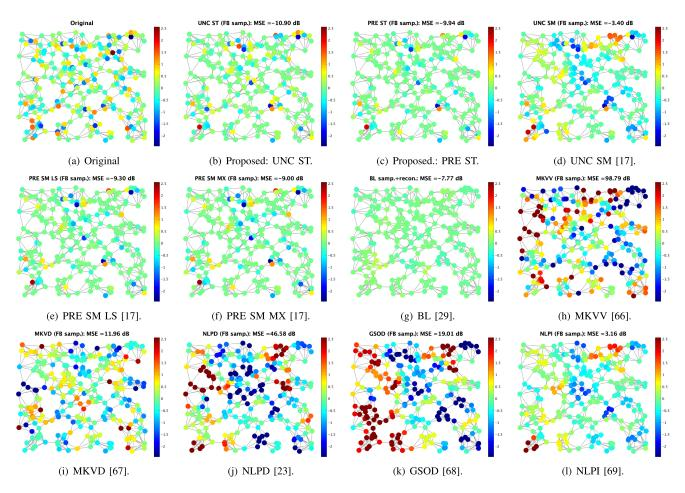


Fig. 4. Signal recovery experiments for noisy graph signals on a random sensor graph with N = 256. Sampling is performed by (46) in the vertex domain. UNC and PRE denote the unconstrained and predefined solutions. SM and ST denote recovery with smoothness and stochastic priors. LS and MX denote least-squares and minimax criteria.

TABLE III

AVERAGE MSEs (in decibels) of the Reconstructed Signals for the Sea Surface Temperature Data (In Decibels). Notations are the Same as Table II

Prior		Stochastic		Smoothness [17]		BL	MKVV	MKVD	NLPD	GSOD	NLPI	
Rec	onst./ Criterion	UNC	PRE	UNC	PRE LS	PRE MX	[29]	[66]	[67]	[23]	[68]	[69]
BL	VS	20.6 ±4.05	54.4±3.17	232±15.5	154 ± 8.71	232±15.5	56.0 ± 3.14	60.9±3.13	209±15.8	206±12.3	61.0 ± 3.13	827±7.05
DL	SS	14.1 ±1.16	$55.1 {\pm} 0.15$	14.1 ±1.16	$63.3 {\pm} 0.14$	551 ± 0.15	14.2 ± 1.15	-	-	-	-	-
FB	VS	28.3 ±4.34	54.4 ± 3.17	32.0 ± 3.93	54.5 ± 3.17	54.4 ± 3.17	-	60.9 ± 3.13	210±15.8	206 ± 12.0	61.0 ± 3.13	828±6.88
TD	SS	19.5 ±1.11	55.1 ± 0.14	22.0 ± 0.94	55.1 ± 0.14	55.1 ± 0.14	-	-	-	-	-	-

error in comparison with existing recovery techniques under the stochastic setting.

A. Synthetic Graph Signals

In this subsection, we perform signal recovery experiments for synthetic graph signals.

1) Sampling and Recovery Setting: We perform signal recovery experiments of synthetic graph signals. The recovery framework is illustrated in Fig. 2.

Here, we consider the following three graphs with N = 256:

• Random sensor graph;³

 3 Random sensor graphs are implemented by *k* nearest neighbor graphs, whose vertices are randomly distributed in 2-D space $[0, 1] \times [0, 1]$ [71].

- Erdős-Rényi (ER) graph with edge connection probability p = 0.3; and
- 2D grid graph.
- We use the following functions throughout the experiments.
- PSD function:

$$\widehat{\Gamma}_x(\lambda_i) = \exp\left(-\left\{\frac{2\lambda_i - \lambda_{\max}}{\sqrt{\lambda_{\max}}}\right\}^2\right).$$
(45)

• Sampling function #1 (for full-band sampling):

$$S(\lambda_i) = \begin{cases} 1 & \lambda_{\max}/\lambda_i \le 2\\ 2 - 2\lambda_i/(\lambda_{\max}) & \text{otherwise.} \end{cases}$$
(46)

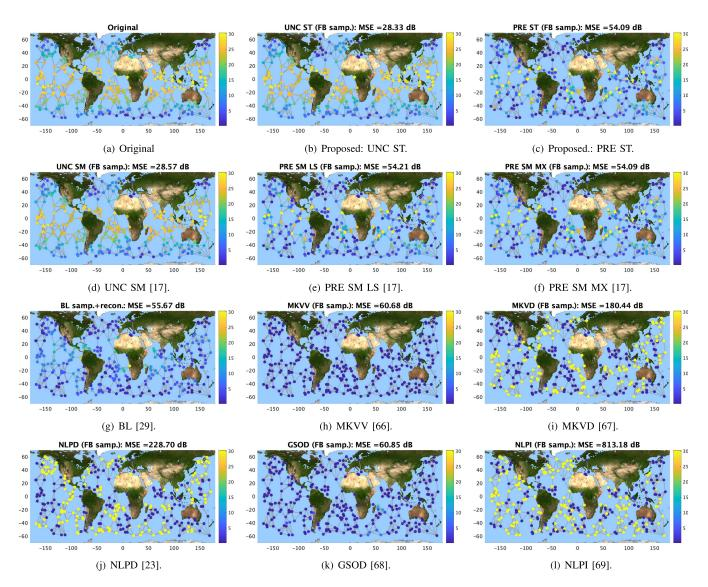


Fig. 5. Signal recovery experiments for the sea surface temperature data on a 5-nearest neighbor graph. Sampling is performed by (46) in the vertex domain. Abbreviations are the same as those in Fig. 4.

• Sampling function #2 (for bandlimited sampling):

$$S(\lambda_i) = \begin{cases} 1 & i \in [0, K-1], \\ 0 & \text{otherwise.} \end{cases}$$
(47)

• Reconstruction function (for constrained recovery):

$$W(\lambda_i) = \cos\left(\frac{\pi}{2} \cdot \frac{\lambda_i}{\lambda_{\max}}\right). \tag{48}$$

• Smoothness function (for recovery with smoothness prior by [17]):

$$V(\lambda_i) = \frac{\lambda_i}{\lambda_{\max}} + \varepsilon \tag{49}$$

where we set to $\varepsilon = 0.1$.

Their spectral responses are shown in Fig. 3.

A stochastic graph signal is generated by $x \sim \mathcal{N}(0, \Gamma_x)$, where Γ_x satisfies the GWSS conditions described in Section IV, i.e., $\Gamma_x = \mathbf{U}\widehat{\Gamma}_x(\mathbf{\Lambda})\mathbf{U}^*$. As mentioned in Appendix B, existing definitions of GWSS coincide when Γ_x is diagonalizable by U. Therefore, this setting simultaneously satisfies Definition 3 and the other existing definitions of GWSS [32], [56], [61].

Under the presence of noise, we suppose that noise conforms to i.i.d. zero-mean Gaussian distribution with $\sigma^2 = 0.3$, i.e., $\eta \sim \mathcal{N}(0, 0.3)$ and thus $\Gamma_{\eta}(\lambda_i) = 0.3$ for all *i*. Graph signals are sampled with sampling ratio N/K = 4.

We perform experiments for two cases. 1) The sampling function $S(\lambda_i)$ is full-band as in (46). 2) $S(\lambda_i)$ is bandlimited as in (47). In addition, two sampling domains, i.e., samplings in vertex and graph frequency domains, are considered. For vertex domain sampling, sampled vertices are selected randomly. For the predefined recovery, we use the given kernel $W(\lambda_i)$ in (48).

We calculate the average MSE in 20 independent runs and compare with existing graph signal interpolation methods, MKVV [66], MKVD [67], NLPD [23], GSOD [68] and NLPI [69], and recovery methods under smoothness priors proposed in [17]. Smoothness is measured by the energy of high frequency graph spectra with the measuring function $V(\lambda_i)$ in (49). We also show the result of the bandlimited reconstruction [29], i.e., reconstruction with the sampling filter #2 without correction.

Since there has been no prior work on graph signal sampling with stochastic prior, we also compare with graph signal recovery with smoothness prior [17] as a benchmark.

2) *Results:* Table II summarizes the average MSEs with the standard deviations (in decibels). Examples of recovered signals via full-band sampling are visualized in Fig. 4.

From Table II, it is observed that the proposed methods present the best MSEs in most cases regardless of the sampling domain. Sometimes, the MSEs for bandlimited sampling are close to the proposed method, especially for the ER graph. This is because of the eigenvalue distribution: The ER graph may produce eigenvalues sparsely distributed in low graph frequencies, i.e., $\lambda < \lambda_{max}/2$ where we consider L as a graph operator, and many eigenvalues exist in high graph frequencies ($\lambda \ge \lambda_{max}/2$). This implies that the cutoff frequency at the *K*th eigenvalue can be relatively high, resulting in wide bandwidth. This also results in the fact that the bandlimited sampling filter in (47) may pass the spectra in the middle graph frequencies ($\lambda \in [\lambda_{max}/4, 3\lambda_{max}/4]$); This behavior improves the reconstruction MSEs. Note that the proposed method presents stable recovery performances for all the graph and signal models considered.

The recovery with smoothness prior increases MSEs especially for vertex domain sampling because the PSD function $\widehat{\Gamma}_x(\lambda_i)$ does not represent smooth signals in this setting. For the noiseless cases, the proposed methods demonstrate MSE improvements by 3–5 dB on average compared to the noisy case. The unconstrained solution of the proposed stochastic recovery results in the best performance for almost all cases.

B. Real-World Data

We also perform signal recovery experiments on real-world data.

1) Sampling and Recovery Setting: We use the global sea surface temperature dataset [72]. It records snapshots of sea surface temperatures for every month from 2004 to 2021. They are spatially sampled at intersections of 1-degree latitude-longitude grids. For the experiment, we used data for 24 months from 2018 to 2020. For this dataset, we randomly sample N = 291intersections and they are regarded as vertices. We then construct a 5-nearest neighbor graph based on Euclidean distance. Edge weights are set to be unweighted. We then remove the edges crossing land areas. The number of samples is set to K = 73. For each time instance, we estimate the covariance from the data in the previous year. We use the method proposed in [56]. The estimated covariance is used for the proposed graph Wiener filter. We calculate the average MSEs of 24 months for samplings in vertex and graph frequency domains, and compare with the existing methods in the previous subsection. For vertex domain sampling, we perform the experiments on 20 random sampling patterns of vertices for calculating the average MSE.

2) *Results:* Table III summarizes the average MSEs with the standard deviations (in decibels). Recovered graph signals are visualized in Fig. 5. From Table III, we observe that the proposed method outperforms existing methods for almost all cases. This is also validated in Fig. 5.

VIII. CONCLUSION

Generalized graph signal sampling with stochastic priors is proposed in this paper. We define stationarity of random graph signals based on classical WSS. We then derive the graph Wiener filter for unconstrained and predefined reconstruction, based on minimization of the expectation of the squared norm error between the original and reconstructed graph signals. We show that, when sampling is performed in the graph frequency domain, spectral responses of the graph Wiener filter parallel those in generalized sampling for WSS signals. We also reveal a theoretical relationship between the proposed graph Wiener filter and existing signal recovery under different priors. In the recovery experiments, we validate the MSE improvement of the proposed methods for various graphs and two sampling domains.

Appendix A

WIDE SENSE STATIONARITY

Stationarity of time-domain signals is reviewed here since this is useful to understand the connection between WSS and GWSS.

We consider a continuous-time signal x(t). Its stationarity is defined as follows:

Definition 4 (Wide sense stationary for time-domain signals): Let x(t) and $\gamma_x(t)$ be a stochastic signal in the time domain and its autocovariance function, respectively. The signal x(t) is a wide sense stationary process if and only if the following two conditions are satisfied:

1)
$$\mathbb{E}[x(t)] = \mu_x = \text{const},$$
 (50)

2)
$$\mathbb{E}[(x(t) - \mu_x)(x(\tau) - \mu_x)^*] = \gamma_x(t - \tau).$$
 (51)

A WSS process can be characterized in the Fourier domain by the Wiener-Khinchin theorem [73]. If x(t) is a WSS process, then its power spectral density (PSD) function coincides with the CTFT of the autocovariance function of x(t), $\gamma_x(t) \in L_1$, i.e.,

$$\Gamma_x(\omega) = \int_{-\infty}^{\infty} \gamma_x(t) e^{-j\omega t} d\omega.$$
 (52)

Not surprisingly, WSS has several equivalent expressions because of the correspondence between time-shift and frequencymodulation, i.e., $x(t - \tau) \leftrightarrow e^{-j\tau\omega}X(\omega)$. Here, we present another two expressions of WSS to show the connection with GWSSs.

Corollary 1 (WSS by Shift): Let $T_{t_0}\{\cdot\}$ be the shift operator that delays the signal by t_0 , i.e., $T_{t_0}\{x(t)\} = x(t - t_0)$. Definition 4 can be written as follows:

1)
$$\mathbb{E}[T_{t_0}\{x(t)\}] = \mu_x = \text{const},$$
 (53)

2)
$$\mathbb{E}[(T_{t_0}\{x(t)\} - \mu_x)(T_{t_0}\{x(\tau)\} - \mu_x)^*]$$

= $\gamma_x(t - \tau).$ (54)

TABLE IV COMPARISON AMONG WSS AND GWSSS. OPE AND COV DENOTE OPERATOR AND COVARIANCE, RESPECTIVELY

	1	Wee	1	11	66			
		WSS		WSS				
	Shift	Modulation	Modulation Shift					
OPE	$T_{t_0}\{x(t)\} = x(t - t_0)$	$x(t_0) * \delta_t = x(t)$	Mean	$\mathbb{E}\left[T_{t_0}\{x(t)\}\right] = \mu_x$	$\mathbb{E}\left[x(t_0) * \delta_{\tau}\right] = \mu_x$			
		GWSS		GWSS				
	GWSST	GWSS _M		GWSST	GWSS _M			
	$\mathbf{T}_{\mathcal{G}} \boldsymbol{x} = \mathbf{U} \exp(j \mathbf{\Pi}) \mathbf{U}^* \boldsymbol{x}$	$oldsymbol{x}\staroldsymbol{\delta}_n= extbf{M} extbf{diag}(extbf{U}^*oldsymbol{\delta}_n) extbf{U}^*oldsymbol{x}$	L	$\mathbb{E}[(\mathbf{T}_{\mathcal{G}} \boldsymbol{x})_n] = \mu_x$	$\mathbb{E}[(\boldsymbol{x}\star\boldsymbol{\delta}_n)_m]=\mu_x$			
		WSS		WSS				
	Shift	Shift Modulation		Shift	Modulation			
	$\mathbb{E}\left[T_{t_0}\{\bar{x}(t)\}T_{t_0}\{\bar{x}(\tau)\}^*\right]$	$\mathbb{E}\left[(\bar{x}(t_0) * \delta_t)(\bar{x}(t_0) * \delta_\tau)^*\right]$		$\Gamma_x(\omega) = \int_{-\infty}^{\infty} \gamma_x(t) e^{-j\omega t} d\omega$				
COV	$=\gamma_x(t- au)$	$=\gamma_x(t- au)$	PSD	always				
	(GWSS		GWSS				
	GWSST	GWSS _M		GWSST	GWSS _M			
	$\mathbb{E}[(\mathbf{T}_{\mathcal{G}}ar{m{x}})_n(\mathbf{T}_{\mathcal{G}}ar{m{x}})_k^*]$	$\mathbb{E}[(ar{m{x}}\starm{\delta}_n)_m(ar{m{x}}\starm{\delta}_k)_m^*]$		$\widehat{\Gamma}_x(\mathbf{\Lambda}) = \mathbf{U}^* \mathbf{\Gamma}_x \mathbf{U}$	$\widehat{\Gamma}_x(\mathbf{\Lambda}) = \mathbf{U}^* \mathbf{\Gamma}_x \mathbf{U}$			
	$= [\mathbf{\Gamma}_x]_{n,k}$	$= [\mathbf{\Gamma}_x]_{n,k}$		if Λ is distinct	always			
	We denote by $\delta_t = \delta(t_0 - t)$, $\bar{x}(t) = x(t) - \mu_x$, $\bar{x} = x - \eta_x 1$, and $\Pi = \pi \sqrt{\Lambda/\rho_g}$.							

The equivalence of conditions (53) and (50) is easy to verify. Since the autocovariance only depends on the time difference, (54) is identical to (51).

Noting that

$$x(\tau) = x(t) * \delta(t - \tau), \tag{55}$$

leads to the following corollary.

Corollary 2 (WSS by Modulation): Definition 4 can be expressed equivalently by using $\delta(t)$ as follows:

1)
$$\mathbb{E}[x(t_0) * \delta(t_0 - \tau)] = \mu_x = \text{const},$$
(56)

2)
$$\mathbb{E}[(x(t_0) * \delta(t_0 - t) - \mu_x)(x(t_0) * \delta(t_0 - \tau) - \mu_x)^*] = \gamma_x(t - \tau).$$
(57)

In the paper, we utilize these expressions of WSS for formally defining GWSS.

APPENDIX B GRAPH WIDE SENSE STATIONARITY

In this Appendix, we describe and compare some definitions of GWSS, including ours. These definitions differ in whether Corollary 1 or 2 in Appendix A is used for the baseline. They coincide for time-domain signals, but this is not the case for graph signals, leading to slightly different definitions of GWSS. The definitions are mainly divided according to whether the covariance is diagonalizable by the GFT basis U. These differences are summarized in Table IV.

A GWSS Followed by Corollary 1

First, we show the definition of GWSS [32] as a counterpart of Corollary 1. In the literature of GSP, the graph Laplacian L is often referred to as a counterpart of the time-shift operator (translation operator) [24], [61]. However, L changes the signal energy, i.e., $\|\mathbf{L}\boldsymbol{x}\| \neq \|\boldsymbol{x}\|$, while time shift does not, i.e., $\|T_{\tau}\{\boldsymbol{x}[n]\}\| = \|\boldsymbol{x}[n]\|$.

The definition of GWSS introduced here is based on a graphtranslation operator which preserves the signal energy.

Definition 5 (Graph Wide Sense Stationary by Translation (GWSS_T) [74]): Let x be a graph signal on a graph \mathcal{G} . Suppose

that a graph-translation operator $\mathbf{T}_{\mathcal{G}}$ is defined by

$$\mathbf{T}_{\mathcal{G}} := \exp\left(j\pi\sqrt{\frac{\mathbf{L}}{\rho_{\mathcal{G}}}}\right),\tag{58}$$

where $\rho_{\mathcal{G}} = \max_{m \in \mathcal{V}} \sqrt{2d_m(d_m + \overline{d}_m)}$, $\overline{d}_m = \frac{\sum_{n=0}^{N-1} a_{mn} d_n}{d_m}$ and $\rho_{\mathcal{G}} \ge \lambda_{\max}$ [75]. Then, \boldsymbol{x} is a graph wide sense stationary process by translation, if and only if it the following two conditions are satisfied,

1)
$$\mathbb{E}[(\mathbf{T}_{\mathcal{G}}\boldsymbol{x})_n] = \mu_x = \text{const},$$
 (59)

2)
$$\mathbb{E}[(\mathbf{T}_{\mathcal{G}}\boldsymbol{x} - \mu_x \mathbf{1})_n (\mathbf{T}_{\mathcal{G}}\boldsymbol{x} - \mu_x \mathbf{1})_k^*] = [\boldsymbol{\Gamma}_x]_{n,k}$$
 (60)

The condition (59) implies that $\mathbb{E}[x]$ is also constant. To see this, note that (59) can be expressed as

$$\mathbf{T}_{\mathcal{G}}\mathbb{E}[\boldsymbol{x}] = \mathbf{U}\exp\left(j\pi\sqrt{\Lambda/\rho_{\mathcal{G}}}\right)\mathbf{U}^{*}\mathbb{E}[\boldsymbol{x}].$$
 (61)

Since $\lambda_0 = 0$ and $u_0 = 1$ are always satisfied, i.e., $\mathbf{L1} = 0 \cdot \mathbf{1}$, (61) holds if and only if $\mathbb{E}[\mathbf{x}] = \mu_x u_0 = \mu_x \mathbf{1}$. It also implies that $\mathbf{T}_{\mathcal{G}} \mathbf{1} = \mathbf{1}$.

When $\{\lambda_i\}_{i=0,...,N-1}$ are distinct, the condition (60) implies that Γ_x is diagonalizable by U because (60) can be expressed as

$$\Gamma_{x} = \mathbf{T}_{\mathcal{G}} \mathbb{E}[(\boldsymbol{x} - \mu_{x} \mathbf{1})(\boldsymbol{x} - \mu_{x} \mathbf{1})^{*}] \mathbf{T}_{\mathcal{G}}^{*}$$

$$= \mathbf{U} \exp\left(j\pi\sqrt{\mathbf{\Lambda}/\rho_{\mathcal{G}}}\right) \mathbf{U}^{*} \mathbf{\Gamma}_{x} \mathbf{U} \exp\left(-j\pi\sqrt{\mathbf{\Lambda}/\rho_{\mathcal{G}}}\right) \mathbf{U}^{*}$$

$$= \mathbf{U}\left(\widehat{\mathbf{\Gamma}}_{x} \circ \boldsymbol{\Theta}\right) \mathbf{U}^{*}, \qquad (62)$$

where $\widehat{\Gamma}_x = \mathbf{U}^* \Gamma_x \mathbf{U}$ and $[\Theta]_{i,l} = \exp\{j\pi(\sqrt{\lambda_i/\rho_G} - \sqrt{\lambda_l/\rho_G})\}$. The third equality follows by the relationship diag(\boldsymbol{a}) \mathbf{X} diag(\boldsymbol{b}^*) = $\mathbf{X} \circ \boldsymbol{a} \boldsymbol{b}^*$. Since $[\Theta]_{i,l} = 1$ for $\lambda_i = \lambda_l$ and $[\Theta]_{i,l} \neq 1$ otherwise, the equality holds if and only if $[\widehat{\Gamma}_x]_{i,l} = 0$ for $\lambda_i \neq \lambda_l$. If the eigenvalues are distinct, then this condition is equivalent that Γ_x is diagonalizable by \mathbf{U} .

TABLE V DIAGONALIZABILITY OF THE COVARIANCE FOR GWSS DEFINITIONS. IF ALL EIGENVALUES IN Λ are Distinct, They Coincide With Each Other

Γ_x is not necessarily diagonalizable by U	GWSS _T [32]
Γ_x is diagonalizable by U	GWSS _M
Γ_x is a polynomial in L	[56], [61]

B Relationship Among GWSS Definitions

We now discuss the relationship among some representative definitions of GWSS from the viewpoint of the PSD. These results are summarized in Table V.

Existing definitions of GWSS are defined as counterparts of the classical WSS definitions in Corollaries 1 and 2. In terms of diagonalizability, $GWSS_M$ (the counterpart of Corollary 1) is stricter than $GWSS_T$ (the counterpart of Corollary 2). This is because the covariance is always diagonalizable by U in $GWSS_M$, while that is not the case with $GWSS_T$ in general.

Next, we compare Θ in (62) with Ξ in (19). In (19), offdiagonal entries in Ξ are not equal to 1. In contrast, those in Θ can take the value 1 in the case $\lambda_i = \lambda_l$ for $i \neq l$, i.e., eigenvalues with multiplicity greater than 1. Therefore, GWSS_T allows the existence of non-zero off-diagonal elements of $\hat{\Gamma}_x$ for some graphs having repeated eigenvalues, while GWSS_M always yields the diagonal $\hat{\Gamma}_x$ regardless of graphs. In fact, GWSS_M and GWSS_T coincide with each other if all eigenvalues of L are distinct (cf. Lemma 1). Therefore, GWSS_T effectively assumes distinct eigenvalues of L in [32].

It is often assumed that Γ_x is a polynomial in L [56], [61].⁴ This is sufficient for the diagonalizability of Γ_x . It is noteworthy that the polynomial assumption is equivalent to $\widehat{\Gamma}_x(\lambda_i) = \widehat{\Gamma}_x(\lambda_l)$ for all $\lambda_i = \lambda_l$ [56]. This is a special case of GWSS_M, since GWSS_M allows for $\widehat{\Gamma}_x(\lambda_i) \neq \widehat{\Gamma}_x(\lambda_l)$ for any $\lambda_i = \lambda_l$. As a result, GWSS_M is a good compromise between applicability and a rigorous relationship to the WSS definition. Therefore, we use GWSS_M as our GWSS definition.

REFERENCES

- J. Hara, Y. Tanaka, and Y. C. Eldar, "Generalized graph spectral sampling with stochastic priors," in *Proc. IEEE Int. Conf. Acoust. Speech Signal Process.*, 2020, pp. 5680–5684.
- [2] D. I. Shuman, S. K. Narang, P. Frossard, A. Ortega, and P. Vandergheynst, "The emerging field of signal processing on graphs: Extending highdimensional data analysis to networks and other irregular domains," *IEEE Signal Process. Mag.*, vol. 30, pp. 83–98, May 2013.
- [3] A. Ortega, P. Frossard, J. Kovačević, J. M. F. Moura, and P. Vandergheynst, "Graph signal processing: Overview, challenges and applications," 2018, arXiv:1712.00468.
- [4] X. Dong, D. Thanou, P. Frossard, and P. Vandergheynst, "Learning Laplacian matrix in smooth graph signal representations," *IEEE Trans. Signal Process.*, vol. 64, no. 23, pp. 6160–6173, Dec. 2016.
- [5] V. Kalofolias, "How to learn a graph from smooth signals," in Proc. Int. Conf. Art. Intel. Statist., 2016, pp. 920–929.

⁴In this paper, we use **L** as a counterpart of time-shift for simplicity. Nevertheless, we can easily extend the proposed GWSS for other graph variation operators, including **A** and $\mathcal{L} := \mathbf{I} - \mathbf{D}^{-1/2} \mathbf{A} \mathbf{D}^{-1/2}$.

- [6] H. E. Egilmez, E. Pavez, and A. Ortega, "Graph learning from filtered signals: Graph system and diffusion kernel identification," *IEEE Trans. Signal Inf. Process. Netw.*, vol. 5, no. 2, pp. 360–374, Jun. 2019.
- [7] K. Yamada, Y. Tanaka, and A. Ortega, "Time-varying graph learning with constraints on graph temporal variation," 2020, arXiv:2001.03346.
- [8] X. Dong, D. Thanou, M. Rabbat, and P. Frossard, "Learning graphs from data: A signal representation perspective," *IEEE Signal Process. Mag.*, vol. 36, no. 3, pp. 44–63, May 2019.
- [9] S. Ono, I. Yamada, and I. Kumazawa, "Total generalized variation for graph signals," in *Proc. IEEE Int. Conf. Acoust. Speech Signal Process.*, 2015, pp. 5456–5460.
- [10] M. Onuki, S. Ono, M. Yamagishi, and Y. Tanaka, "Graph signal denoising via trilateral filter on graph spectral domain," *IEEE Trans. Signal Inf. Process. Netw.*, vol. 2, no. 2, pp. 137–148, Jun. 2016.
- [11] M. Nagahama, K. Yamada, Y. Tanaka, S. H. Chan, and Y. C. Eldar, "Graph signal restoration using nested deep algorithm unrolling," *IEEE Trans. Signal Process.*, vol. 70, pp. 3296–3311, 2022.
- [12] S. Chen, M. Li, and Y. Zhang, "Sampling and recovery of graph signals based on graph neural networks," 2020, arXiv:2011.01412.
- [13] G. Cheung, E. Magli, Y. Tanaka, and M.K. Ng, "Graph spectral image processing," *Proc. IEEE*, vol. 106, no. 5, pp. 907–930, May 2018.
- [14] Y. Wang, Y. Sun, Z. Liu, S. E. Sarma, M. M. Bronstein, and J. M. Solomon, "Dynamic graph CNN for learning on point clouds," *ACM Trans. Graph.*, vol. 38, no. 5, pp. 1–12, Nov. 2019.
- [15] M. M. Bronstein, J. Bruna, Y. LeCun, A. Szlam, and P. Vandergheynst, "Geometric deep learning: Going beyond euclidean data," *IEEE Signal Process. Mag.*, vol. 34, no. 4, pp. 18–42, Jul. 2017.
- [16] A. Agaskar and Y. M. Lu, "A spectral graph uncertainty principle," *IEEE Trans. Inf. Theory*, vol. 59, no. 7, pp. 4338–4356, Jul. 2013.
- [17] Y. Tanaka and Y. C. Eldar, "Generalized sampling on graphs with subspace and smoothness priors," *IEEE Trans. Signal Process.*, vol. 68, pp. 2272–2286, 2020.
- [18] A. Sandryhaila and J. M. Moura, "Big data analysis with signal processing on graphs: Representation and processing of massive data sets with irregular structure," *IEEE Signal Process. Mag.*, vol. 31, no. 5, pp. 80–90, Sep. 2014.
- [19] S. K. Narang and A. Ortega, "Perfect reconstruction two-channel wavelet filter banks for graph structured data," *IEEE Trans. Signal Process.*, vol. 60, no. 6, pp. 2786–2799, Jun. 2012.
- [20] D. I. Shuman, M. J. Faraji, and P. Vandergheynst, "A multiscale pyramid transform for graph signals," *IEEE Trans. Signal Process.*, vol. 64, no. 8, pp. 2119–2134, Apr. 2016.
- [21] Y. Tanaka, Y. C. Eldar, A. Ortega, and G. Cheung, "Sampling signals on graphs: From theory to applications," *IEEE Signal Process. Mag.*, vol. 37, no. 6, pp. 14–30, Nov. 2020.
- [22] A. Anis, A. Gadde, and A. Ortega, "Efficient sampling set selection for bandlimited graph signals using graph spectral proxies," *IEEE Trans. Signal Process.*, vol. 64, no. 14, pp. 3775–3789, Jul. 2016.
- [23] S. Chen, R. Varma, A. Sandryhaila, and J. Kovačević, "Discrete signal processing on graphs: Sampling theory," *IEEE Trans. Signal Process.*, vol. 63, no. 24, pp. 6510–6523, Dec. 2015.
- [24] A. G. Marques, S. Segarra, G. Leus, and A. Ribeiro, "Sampling of graph signals with successive local aggregations," *IEEE Trans. Signal Process.*, vol. 64, no. 7, pp. 1832–1843, Apr. 2016.
- [25] G. Puy, N. Tremblay, R. Gribonval, and P. Vandergheynst, "Random sampling of bandlimited signals on graphs," *Appl. Comput. Harmon. Anal.*, vol. 44, no. 2, pp. 446–475, Mar. 2018.
- [26] M. Tsitsvero, S. Barbarossa, and P. D. Lorenzo, "Signals on graphs: Uncertainty principle and sampling," *IEEE Trans. Signal Process.*, vol. 64, no. 18, pp. 4845–4860, Sep. 2016.
- [27] A. Sakiyama, Y. Tanaka, T. Tanaka, and A. Ortega, "Eigendecompositionfree sampling set selection for graph signals," *IEEE Trans. Signal Process.*, vol. 67, no. 10, pp. 2679–2692, May 2019.
- [28] L. F. O. Chamon and A. Ribeiro, "Greedy sampling of graph signals," *IEEE Trans. Signal Process.*, vol. 66, no. 1, pp. 34–47, Jan. 2018.
- [29] Y. Tanaka, "Spectral domain sampling of graph signals," *IEEE Trans. Signal Process.*, vol. 66, no. 14, pp. 3752–3767, Jul. 2018.
- [30] D. I. Shuman, B. Ricaud, and P. Vandergheynst, "Vertex-frequency analysis on graphs," *Appl. Comput. Harmon. Anal.*, vol. 40, no. 2, pp. 260–291, Mar. 2016.
- [31] A. Sandryhaila and J. M. F. Moura, "Discrete signal processing on graphs: Frequency analysis," *IEEE Trans. Signal Process.*, vol. 62, no. 12, pp. 3042–3054, Jun. 2014.

- [32] B. Girault, "Stationary graph signals using an isometric graph translation," in Proc. IEEE Eur. Signal Process. Conf., 2015, pp. 1516–1520.
- [33] B. S. Dees, L. Stankovic, M. Dakovic, A. G. Constantinides, and D. P. Mandic, "Unitary shift operators on a graph," 2019, arXiv:1909.05767.
- [34] A. Gavili and X.-P. Zhang, "On the shift operator, graph frequency, and optimal filtering in graph signal processing," *IEEE Trans. Signal Process.*, vol. 65, no. 23, pp. 6303–6318, Dec. 2017.
- [35] J. Shi and J. M. F. Moura, "Graph signal processing: Modulation, convolution, and sampling," 2019, arXiv:1912.06762.
- [36] I. Pesenson, "Sampling in Paley-Wiener spaces on combinatorial graphs," *Trans. Amer. Math. Soc.*, vol. 360, no. 10, pp. 5603–5627, May 2008.
- [37] F. Wang, Y. Wang, and G. Cheung, "A-optimal sampling and robust reconstruction for graph signals via truncated Neumann series," *IEEE Signal Process. Lett.*, vol. 25, no. 5, pp. 680–684, May 2018.
- [38] D. K. Hammond, P. Vandergheynst, and R. Gribonval, "Wavelets on graphs via spectral graph theory," *Appl. Comput. Harmon. Anal.*, vol. 30, no. 2, pp. 129–150, Mar. 2011.
- [39] S. K. Narang and A. Ortega, "Compact support biorthogonal wavelet filterbanks for arbitrary undirected graphs," *IEEE Trans. Signal Process.*, vol. 61, no. 19, pp. 4673–4685, Oct. 2013.
- [40] Y. Tanaka and A. Sakiyama, "M-channel oversampled graph filter banks," *IEEE Trans. Signal Process.*, vol. 62, no. 14, pp. 3578–3590, Jul. 2014.
- [41] A. Sakiyama, K. Watanabe, Y. Tanaka, and A. Ortega, "Two-channel critically sampled graph filter banks with spectral domain sampling," *IEEE Trans. Signal Process.*, vol. 67, no. 6, pp. 1447–1460, Mar. 2019.
- [42] S. Chen, Y. Yang, C. Faloutsos, and J. Kovacevic, "Monitoring Manhattan's traffic at 5 intersections?," in *Proc. IEEE Glob. Conf. Signal Inf. Process.*, 2016, pp. 1270–1274.
- [43] A. Gadde, A. Anis, and A. Ortega, "Active semi-supervised learning using sampling theory for graph signals," in *Proc. 20th ACM SIGKDD Int. Conf. Knowl. Discov. Data Mining*, New York, NY, USA, 2014, pp. 492–501.
- [44] A. Anis, A. E. Gamal, A. S. Avestimehr, and A. Ortega, "A sampling theory perspective of graph-based semi-supervised learning," *IEEE Trans. Inf. Theory*, vol. 65, no. 4, pp. 2322–2342, Apr. 2019.
- [45] A. J. Jerri, "The Shannon sampling theorem–Its various extensions and applications: A tutorial review," *Proc. IEEE*, vol. 65, no. 11, pp. 1565–1596, Nov. 1977.
- [46] M. Unser, "Sampling–50 years after Shannon," *Proc. IEEE*, vol. 88, no. 4, pp. 569–587, Apr. 2000.
- [47] Y. C. Eldar, Sampling Theory: Beyond Bandlimited Systems. Cambridge, U.K.: Cambridge Univ. Press, Apr. 2015.
- [48] Y. C. Eldar and T. Michaeli, "Beyond bandlimited sampling," *IEEE Signal Process. Mag.*, vol. 26, no. 3, pp. 48–68, May 2009.
 [49] S. Li, Y. Jin, and D. I. Shuman, "Scalable *M*-channel critically sampled
- [49] S. Li, Y. Jin, and D. I. Shuman, "Scalable *M*-channel critically sampled filter banks for graph signals," *IEEE Trans. Signal Process.*, vol. 67, no. 15, pp. 3954–3969, Aug. 2019.
- [50] S. Chen, A. Singh, and J. Kovačević, "Multiresolution representations for piecewise-smooth signals on graphs," 2018, arXiv:1803.02944.
- [51] R. Varma and J. Kovacevic, "Passive and active sampling for piecewisesmooth graph signals," in *Proc. Int. Conf. Samp. Theory and Appl.*, 2019, pp. 1–5.
- [52] S. Chen, R. Varma, A. Singh, and J. Kovacevic, "Representations of piecewise smooth signals on graphs," in *Proc. IEEE Int. Conf. Acoust. Speech Signal Process.*, 2016, pp. 6370–6374.
- [53] Y. C. Eldar and T. Werther, "Genral framework for consistent sampling in Hilbert spaces," *Int. J. Wavelets, Multiresol. Inf. Process.*, vol. 3, pp. 497–509, Sep. 2005.
- [54] O. Christensen and Y. C. Eldar, "Oblique dual frames and shift-invariant spaces," *Appl. Comput. Harmon. Anal.*, vol. 17, no. 1, pp. 48–68, Jul. 2004.
- [55] S. P. Chepuri, Y. C. Eldar, and G. Leus, "Graph sampling with and without input priors," in *Proc. IEEE Int. Conf. Acoust. Speech Signal Process.*, 2018, pp. 4564–4568.
- [56] N. Perraudin and P. Vandergheynst, "Stationary signal processing on graphs," *IEEE Trans. Signal Process.*, vol. 65, no. 13, pp. 3462–3477, Jul. 2017.
- [57] A. G. Marques, S. Segarra, G. Leus, and A. Ribeiro, "Stationary graph processes and spectral estimation," *IEEE Trans. Signal Process.*, vol. 65, no. 22, pp. 5911–5926, Nov. 2017.

- [58] Y. C. Eldar and M. Unser, "Nonideal sampling and interpolation from noisy observations in shift-invariant spaces," *IEEE Trans. Signal Process.*, vol. 54, no. 7, pp. 2636–2651, Jul. 2006.
- [59] Y. C. Eldar and T. G. Dvorkind, "A minimum squared-error framework for generalized sampling," *IEEE Trans. Signal Process.*, vol. 54, no. 6, pp. 2155–2167, Jun. 2006.
- [60] A. Sakiyama and Y. Tanaka, "Graph reduction method using localization operator and its application to pyramid transform," in *Proc. Asia-Pacific Signal Inf. Process. Assoc. Annu. Summit Conf.*, 2017, pp. 050–055.
- [61] S. Segarra, A. G. Marques, G. Leus, and A. Ribeiro, "Stationary graph processes: Parametric power spectral estimation," in *Proc. IEEE Int. Conf. Acoust. Speech Signal Process.*, 2017, pp. 4099–4103.
- [62] A. Papoulis and S. U. Pillai, Probability, Random Variables, and Stochastic Processes, 4th ed. New York, NY, USA: McGraw-Hill High. Educ., 2002.
- [63] X. Jian and W. P. Tay, "Wide-sense stationarity in generalized graph signal processing," *IEEE Trans. Signal Process.*, vol. 70, pp. 3414–3428, 2022.
- [64] A. Hasanzadeh, X. Liu, N. Duffield, and K. R. Narayanan, "Piecewise stationary modeling of random processes over graphs with an application to traffic prediction," in *Proc. IEEE Int. Conf. Big Data*, 2019, pp. 3779–3788.
- [65] E. M. Stein and R. Shakarchi, *Real Analysis: Measure Theory, Integration, and Hilbert Spaces*(Princeton Lectures in Analysis Series). Princeton, NJ, USA: Princeton Univ. Press, 2005.
- [66] A. Heimowitz and Y. C. Eldar, "Smooth graph signal interpolation for Big Data," *IEEE Trans. Signal Process.*, 2018.
- [67] S. K. Narang, A. Gadde, and A. Ortega, "Signal processing techniques for interpolation in graph structured data," in *Proc. IEEE Int. Conf. Acoust. Speech Signal Process.*, 2013, pp. 5445–5449.
- [68] S. Segarra, A. G. Marques, G. Leus, and A. Ribeiro, "Reconstruction of graph signals through percolation from seeding nodes," *IEEE Trans. Signal Proces.*, vol. 64, no. 16, pp. 4363–4378, Aug. 2016.
- [69] S. K. Narang, A. Gadde, E. Sanou, and A. Ortega, "Localized iterative methods for interpolation in graph structured data," in *Proc. IEEE Glob. Conf. Signal Inf. Process.*, 2013, pp. 491–494.
- [70] S. Boyd, S. P. Boyd, and L. Vandenberghe, *Convex Optimization*. Cambridge, U.K.: Cambridge Univ. Press, Mar. 2004.
- [71] N. Perraudin et al., "GSPBOX: A toolbox for signal processing on graphs," 2014, arXiv:1408.5781.
- [72] N. A. Rayner et al., "Global analyses of sea surface temperature, sea ice, and night marine air temperature since the late nineteenth century," J. Geophys. Res. Atmos., vol. 108, 2003, Art. no. D14.
- [73] N. Wiener, "Generalized harmonic analysis," Acta Math., vol. 55, pp. 117–258, 1930.
- [74] B. Girault, "Signal processing on graphs contributions to an emerging field," Ph.D. dissertation, École normale supÉrieure de lyon, Lausanne, Swizerland, Dec. 2015.
- [75] K. C. Das, "Extremal graph characterization from the bounds of the spectral radius of weighted graphs," *Appl. Math. Computation*, vol. 217, no. 18, pp. 7420–7426, May 2011.



Junya Hara (Graduate Student Member, IEEE) received the B.E. and M.E. degrees in computer and information sciences from the Tokyo University of Agriculture and Technology, Tokyo, Japan, in 2020 and 2022, respectively. His research interests include graph signal processing and sampling theory. He was the recipient of the IEEE Tokyo Joint Chapter Student Award from IEEE SPS Tokyo Joint Chapter in 2019. Since 2022, he has been a Research Fellow (DC1) of the Japan Society for the Promotion of Science (JSPS).



Yuichi Tanaka (Senior Member, IEEE) received the B.E., M.E., and Ph.D. degrees in electrical engineering from Keio University, Yokohama, Japan, in 2003, 2005, and 2007, respectively. He was a Postdoctoral Scholar with Keio University, Yokohama, Japan, from 2007 to 2008, and supported by the Japan Society for the Promotion of Science (JSPS). From 2006 to 2008, he was also a Visiting Scholar with the University of California, San Diego, San Diego, CA, USA. From 2008 to 2012, he was an Assistant Professor with the Department of Information Science, Utsunomiya

University, Tochigi, Japan. From 2012 to 2022, he was an Associate Professor with the Department of Electrical Engineering and Computer Science, Tokyo University of Agriculture and Technology, Tokyo, Japan. Since 2022, he has been a Professor with the Graduate School of Engineering, Osaka University, Osaka, Japan. His research interests include the field of high-dimensional signal processing and machine learning which includes: graph signal processing, geometric deep learning, sensor networks, image/video processing in extreme situations, biomedical signal processing, and remote sensing. Dr. Tanaka was an Associate Editor for the IEEE SIGNAL PROCESSING LETTERS and APSIPA Transactions on Signal and Information Processing since 2022. He also was an Associate Editor for the IEEE TRANSACTIONS ON SIGNAL PROCESSING from 2016 to 2020 and the IEICE Transactions on Fundamentals from 2013 to 2017. He is currently an Elected Member of the APSIPA SIPTM (Signal and Information Processing Theory and Methods) and IVM (Image, Video and Multimedia) Technical Committees. He was the recipient of the Yasujiro Niwa Outstanding Paper Award in 2010, TELECOM System Technology Award in 2011, and Ando Incentive Prize for the Study of Electronics in 2015. He also was the receipient of the IEEE Signal Processing Society Japan Best Paper Award in 2016 and Best Paper Awards in APSIPA ASC 2014 and 2015.



Yonina C. Eldar (Fellow, IEEE) received the B.Sc. degree in physics and the B.Sc. degree in electrical engineering from Tel-Aviv University (TAU), Tel-Aviv, Israel, in 1995 and 1996, respectively, and the Ph.D. degree in electrical engineering and computer science from the Massachusetts Institute of Technology (MIT), Cambridge, MA, USA, in 2002. She is currently a Professor with the Department of Mathematics and Computer Science, Weizmann Institute of Science, Rehovot, Israel. She was a Professor with the Department of Electrical Engineering, Technion,

Haifa, Israel. She is also a Visiting Professor with MIT, a Visiting Scientist with the Broad Institute, and an Adjunct Professor with Duke University, Durham, NC, USA, and was a Visiting Professor with Stanford. She is the author of the book Sampling Theory: Beyond Bandlimited Systems and co-author of five other books published by Cambridge University Press. Her research interests include statistical signal processing, sampling theory and compressed sensing, learning and optimization methods, and their applications to biology, medical imaging and optics. She is a Member of the Israel Academy of Sciences and Humanities (elected 2017), a EURASIP Fellow. She was a Horev Fellow of the Leaders in Science and Technology program at the Technion and an Alon Fellow. Dr. Eldar was the recipient of many awards for excellence in research and teaching, including the IEEE Signal Processing Society Technical Achievement Award (2013), IEEE/AESS Fred Nathanson Memorial Radar Award (2014), and the IEEE Kiyo Tomiyasu Award (2016), Michael Bruno Memorial Award from the Rothschild Foundation, Weizmann Prize for Exact Sciences, Wolf Foundation Krill Prize for Excellence in Scientific Research, Henry Taub Prize for Excellence in Research (twice), Hershel Rich Innovation Award (three times), Award for Women with Distinguished Contributions, Andre and Bella Meyer Lectureship, Career Development Chair at the Technion, Muriel & David Jacknow Award for Excellence in Teaching, and the Technion's Award for Excellence in Teaching (two times). She was also the recipient of several best paper awards and best demo awards together with her research students and colleagues including the SIAM outstanding Paper Prize, the UFFC Outstanding Paper Award, the Signal Processing Society Best Paper Award and the IET Circuits, Devices and Systems Premium Award, was selected as one of the 50 most influential women in Israel and in Asia, and is a highly cited Researcher. She was a Member of the Young Israel Academy of Science and Humanities and the Israel Committee for Higher Education. She is the Editor in Chief of Foundations and Trends in Signal Processing, a Member of the IEEE Sensor Array and Multichannel Technical Committee and serves on several other IEEE committees. In the past, she was a Signal Processing Society Distinguished Lecturer, Member of the IEEE Signal Processing Theory and Methods and Bio Imaging Signal Processing technical committees, and was an Associate Editor for the IEEE TRANSACTIONS ON SIGNAL PROCESSING, EURASIP Journal of Signal Processing, SIAM Journal on Matrix Analysis and Applications, and the SIAM Journal on Imaging Sciences. She was the Co-Chair and Technical Co-Chair of several international conferences and workshops. She was a Horev Fellow of the Leaders in Science and Technology Program, Technion, and an Alon Fellow